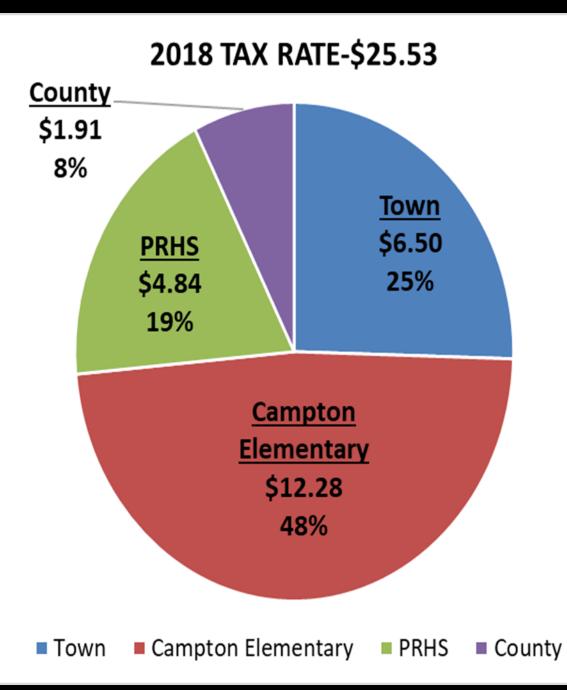
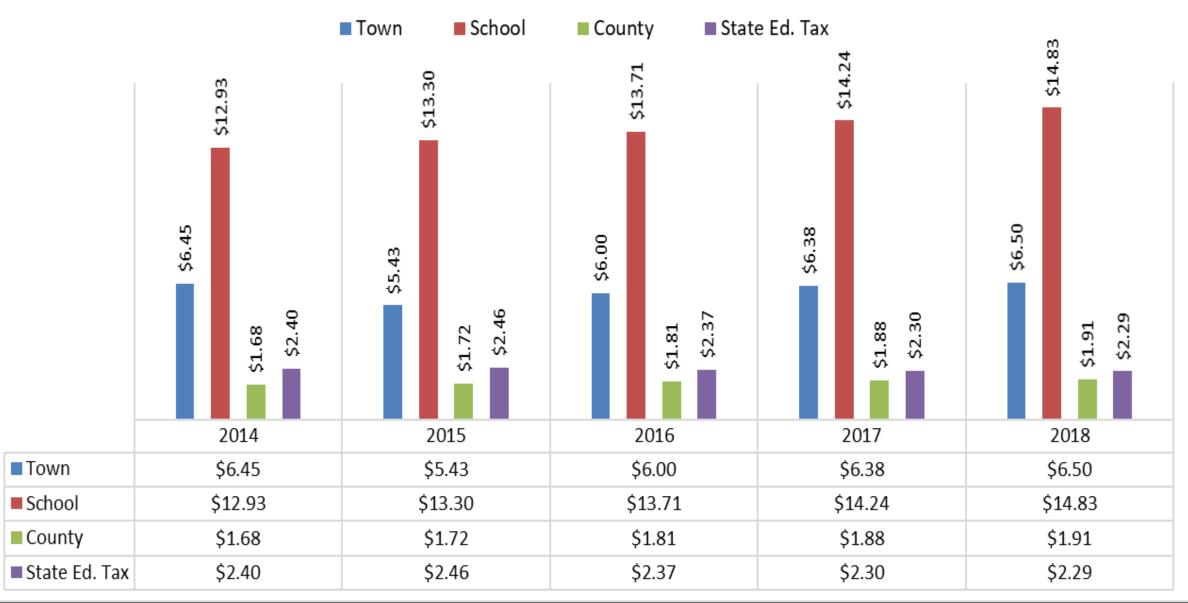
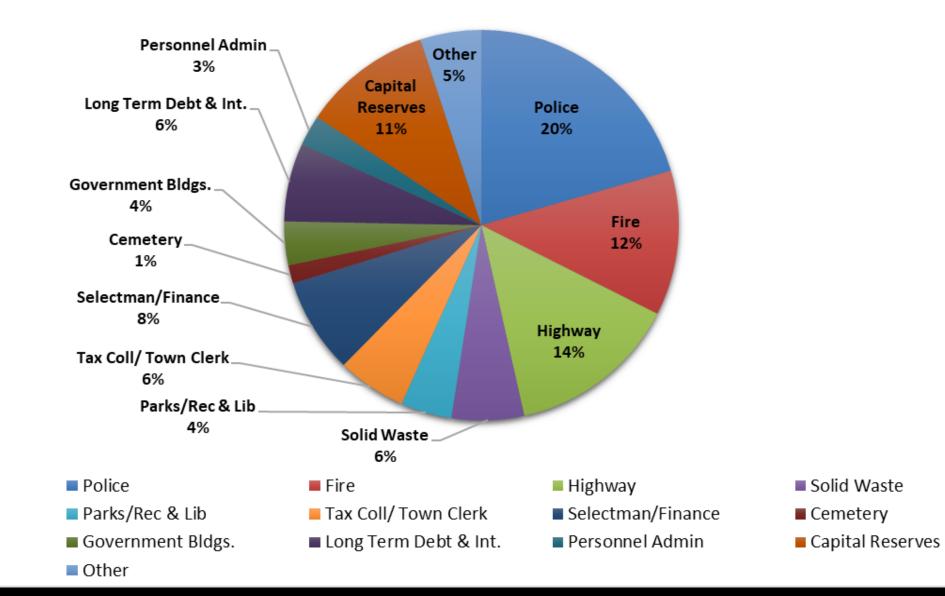
TOWN OF CAMPTON BUDGET HEARING 2019



CAMPTON TAX RATE 2014-2018



Campton by Department 2019



TOWN PORTION OF TAX RATE: \$6.50

| Department | 2018 Budget | Percentage | Property Owners Annual Contribution (based on \$200,000 assessment) |
|-----------------------|----------------|-------------------|---|
| Police | \$818,492.00 | 22.00% | \$286.06 |
| Fire | \$442,484.00 | 11.90% | \$154.65 |
| Highway | \$536,029.00 | 14.41% | \$187 .3 4 |
| Solid Waste | \$225,100.00 | 6.05% | \$78.67 |
| Parks/Rec & Lib | \$159,621.00 | 4.29% | \$55.79 |
| Tax Coll/ Town Clerk | \$219,569.00 | 5.90% | \$76.74 |
| Selectmen/Finance | \$281,347.00 | 7.56% | \$98.33 |
| Cemetery | \$57,230.00 | 1.54% | \$20.00 |
| Government Bldgs. | \$106,200.00 | 2.86% | \$37.12 |
| Long Term Debt & Int. | \$188,252.00 | 5.06% | \$65.79 |
| Personnel Admin | \$101,311.00 | 2.72% | \$35.41 |
| Capital Reserves | \$270,000.00 | 7.26% | \$94.36 |
| Other | \$313,986.00 | 8.44% | \$109.74 |
| Total | \$3,719,621.00 | 100.00% | \$1,300.00 |

*Other- Assessing, Legal, Planning & Zoning, Insurance, Advertising & Regional, Welfare, Emergency Management, Beebe River Utilities & Conservation

PROPERTY TAX COMPARISON 2014-2018

| | 2014 | Property Taxes (based on \$200,000 Assessment) | 2018 | Property Taxes (based on \$200,000 Assessment) | Difference 2014-2018 |
|---------------|---------|--|---------|--|----------------------|
| Town | \$6.45 | \$1,290.00 | \$6.50 | \$1,300.00 | \$10.00 |
| School | \$12.93 | \$2,586.00 | \$14.83 | \$2,966.00 | \$380.00 |
| County | \$1.68 | \$336.00 | \$1.91 | \$382.00 | \$46.00 |
| State Ed. Tax | \$2.40 | \$480.00 | \$2.29 | \$458.00 | -\$22.00 |
| Total | \$23.46 | \$4,692.00 | \$25.53 | \$5,106.00 | \$414.00 |

CAPITAL RESERVE FUNDS

| FUND | EOY 17 | FY: | L8 APPROPRIATED | FY18 TOTAL | F | Y18 EXPENSES | I | FY 17-18 INT | | EOY 18 |
|-----------------------------|---------------|-----|-----------------|------------------|----|--------------|------|--------------|------|------------|
| Highway Heavy Equipment | \$ 60,730.37 | \$ | 100,000.00 | \$ 160,730.37 | \$ | 60,000.00 | \$ | 1,953.84 | \$ 3 | 102,684.21 |
| Bridge Maintenance | \$ 4,170.95 | \$ | - | \$ 4,170.95 | \$ | - | \$ | 125.93 | \$ | 4,296.88 |
| Road Reconstruction | \$ 9,988.70 | \$ | - | \$ 9,988.70 | \$ | - | \$ | 881.26 | \$ | 10,869.96 |
| Town Archives | \$ 6,109.88 | \$ | 4,400.00 | \$ 10,509.88 | \$ | 8,862.00 | \$ | 120.43 | \$ | 1,768.31 |
| Municipal Building Fund | \$ 87,475.27 | \$ | 10,000.00 | \$ 97,475.27 | \$ | 47,218.73 | \$ | 1,380.33 | \$ | 51,636.87 |
| Campton Historical Bldg. | \$ 32,102.63 | \$ | - | \$ 32,102.63 | \$ | - | \$ | 677.03 | \$ | 32,779.66 |
| Office Technology Fund | \$ 8,004.19 | \$ | - | \$ 8,004.19 | \$ | - | \$ | 162.25 | \$ | 8,166.44 |
| Fire Department Vehicles | \$ 197,431.75 | \$ | 40,000.00 | \$ 237,431.75 | \$ | - | \$ | 4,672.84 | \$ 2 | 242,104.59 |
| FD Capital Equipment | \$ 45,076.49 | \$ | - | \$ 45,076.49 | \$ | - | \$ | 911.60 | \$ | 45,988.09 |
| Solid Waste Disposal | \$ 111,661.44 | \$ | - | \$ 111,661.44 | \$ | 5,976.44 | \$ | 2,290.91 | \$ 2 | 107,975.91 |
| Deer Run Dam | \$- | \$ | 36,000.00 | \$ 36,000.00 | \$ | 33,190.00 | \$ | 163.94 | \$ | 2,973.94 |
| Municipal Library | \$ 15,000.34 | \$ | 15,000.00 | \$ 30,000.34 | \$ | - | \$ | 401.42 | \$ | 30,401.76 |
| Road Infrastructure Improv. | \$- | \$ | 215,000.00 | \$ 215,000.00 | \$ | 194,142.15 | \$ | 1,816.27 | \$ | 22,674.12 |
| Total | \$ 577,751.67 | \$ | 420,400.00 | \$ 998,152.01 | \$ | 349,389.32 | \$: | 15,558.05 | \$ (| 648,762.69 |

| TRUST FUNDS | EOY 17 | FY18 ADDITIONS | FY18 TOTAL | FY18 EXPENSES | G/L | EOY 18 |
|------------------------|-----------------|----------------|--------------|---------------|----------------|----------------------|
| Cemetery Common Fund | \$195,799.66 \$ | - | \$225,365.59 | \$- | \$ 9,317.87 | \$234,683.46 |
| George V. Durgin Trust | \$39,844.07 \$ | 18,931.89 | \$58,775.96 | \$- | \$ 322.52 | \$59 <i>,</i> 098.48 |
| Chase Library Fund | \$17,565.87 \$ | - | \$17,565.87 | | \$ - | \$17,565.87 |
| Total | \$253,209.60 \$ | 18,931.89 | \$301,707.42 | \$- | | \$311,347.81 |

2019 ESTIMATED REVENUES

| Acct. No. | | Est. Rev. 2018 | Act. Rev. 2018 | Est. Rev. 2019 |
|-----------|-------------------------------------|----------------|----------------|----------------|
| 3120 | TAXES | | | |
| 3185 | Land Use Change Taxes | \$5,000.00 | \$140.00 | \$5,000.00 |
| 3186 | Yield Taxes | \$6,000.00 | \$21,800.00 | \$15,000.00 |
| 3187 | Payment in Lieu of Taxes | \$15,000.00 | \$17,021.18 | \$16,000.00 |
| 3189 | Other Taxes (excavation) | \$500.00 | \$360.00 | \$500.00 |
| 3190 | Other Taxes (Betterment) | \$8,320.00 | \$7,465.49 | \$7,995.24 |
| | Int. & Penalties on Del. Tax | \$100,000.00 | \$105,583.92 | \$100,000.00 |
| 3220 | LICENSES, PERMITS & FEES | | | |
| | Motor Vehicle Permit Fees | \$600,000.00 | \$643,632.34 | \$600,000.00 |
| 3230 | Bldg., Sign, Driveway, | \$5,000.00 | \$5,399.03 | \$5,000.00 |
| 3290 | Other Licenses, Permits & Fees | \$15,000.00 | \$9,802.58 | \$15,000.00 |
| | marriages, dogs, civil forfeitures, | | | |
| | UCC, OHRV, Hunting & Fishing | | | |
| | certified copies | | | |
| 3319 | FROM FEDERAL GOVERNMENT | | | |
| | Disaster Money -Floods | \$0.00 | \$110,468.43 | \$0.00 |
| | Local Grant - Campton Recreation | \$0.00 | \$2,600.00 | \$0.00 |
| 3351 | FROM STATE | | | |
| 3353 | Shared Revenue | | | |
| 3354 | Highway Block Grant | 129,000.00 | \$131,671.32 | 130,000.00 |
| 3356 | State Bridge Aid | \$0.00 | \$0.00 | \$0.00 |
| 3359 | Div. of Forest & Lands - Grant | | | |
| | Emergency Operations Plan Grant | \$0.00 | \$0.00 | |
| | Other - Rooms & Meals Tax | \$170,000.00 | \$172,576.92 | \$170,000.00 |
| 3359 | Other - RR | \$2,000.00 | \$2,360.32 | \$2,000.00 |
| | | | | |

2019 ESTIMATED REVENUES

| 3401 | CHARGES FOR SERVICES | | | | | |
|---------|---|----------------|----------------|----------------|--|--|
| | Income from Departments-Police, Selectmen, Town Clerk, Planning, ZBA, Mis, Reimb, Ins. Reimb. P&Rec, Recycling, Welfare, FD, Ambulance, Cem. Lots, etc. | \$160.000.00 | \$180,437.19 | \$165,000.00 | | |
| 0.400.4 | | . , | . , | | | |
| 3402.1 | Beebe River Water & Sewer Charges | \$16,000.00 | \$12,710.35 | \$22,840.00 | | |
| 3501 | MISCELLANEOUS REVENUES | | | | | |
| 3502 | Sale of Municipal Property | \$15,000.00 | \$19,425.00 | \$10,000.00 | | |
| 3509 | Interest on Investments | \$250.00 | \$2,687.72 | \$1,000.00 | | |
| | Franchise Fee | \$35,000.00 | \$35,421.79 | \$35,000.00 | | |
| 3915 | INTERFUND OPERATING TRANSFERS | | | | | |
| 3916 | CR Paving, Bldg. G Durgin, Archives | \$100,000.00 | \$349,389.32 | \$300,000.00 | | |
| | Cemetery Trust/Cemetery Revenue | \$800.00 | | \$800.00 | | |
| 3934 | OTHER FINANCING SOURCES | | | | | |
| | Proc. from Long Term Notes & Bonds | \$300,000.00 | \$300,000.00 | \$0.00 | | |
| | Fund Balance | \$150,400.00 | \$150,400.00 | \$191,400.00 | | |
| | TOTAL | \$1,833,270.00 | \$2,281,369.50 | \$1,792,535.24 | | |
| | | | 2019 Est. | | | |
| | *Appropriations Recommended | | \$3,795,336.00 | | | |
| | Articles Not Recommended | | \$15,000.00 | | | |
| | Total Appropriations \$3,810,336.00 | | | | | |
| | Less Amt. of Est. Revenues \$1,601,135.24 | | | | | |
| | Est. Amt. of Taxes to be Raised | | \$2,209,200.76 | | | |

* Capital Purchases & Capital Reserves funded by Undesignated Fund Balance